4

EXCEPT AS OTHERWISE PROVIDED BY CONTRACT, THIS DRAWING AND SPECIFICATIONS SHALL NOT BE REPRODUCED, COPIED OR USED AS THE BASIS FOR MANUFACTURE OR SALE OF MATTER DEPICTED HEREIN WITHOUT THE EXPRESSED WRITTEN PERMISSION OF THE CLAUDE LAVAL CORPORATION, OR ITS ASSIGNEES.

## NOTES:

D

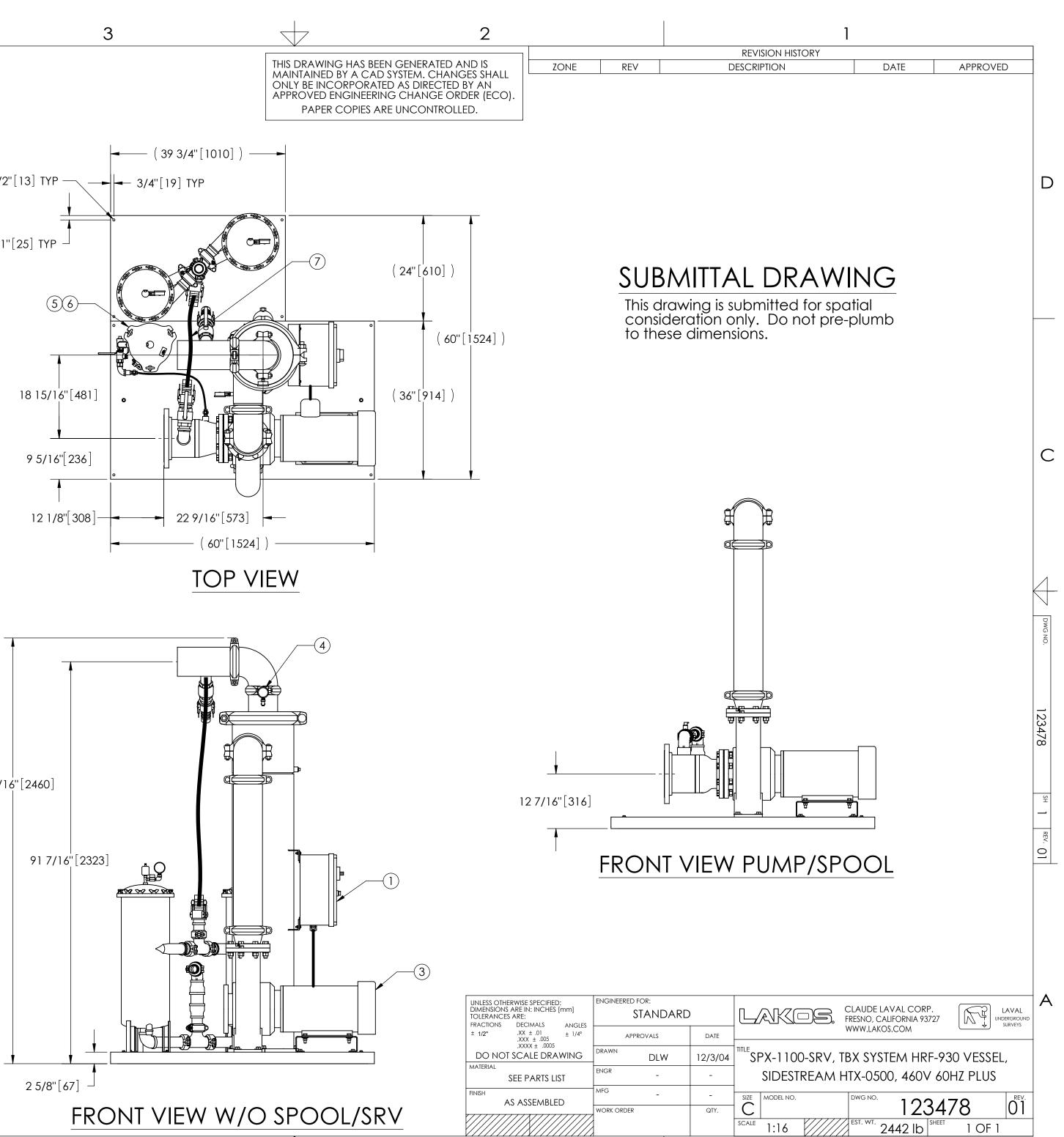
С

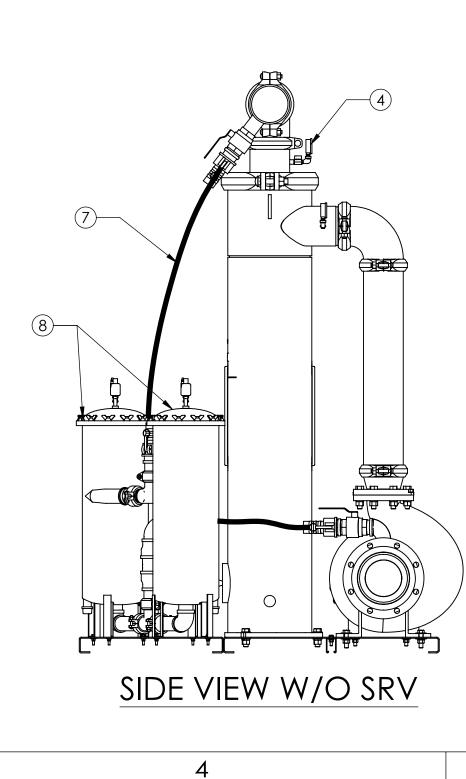
В

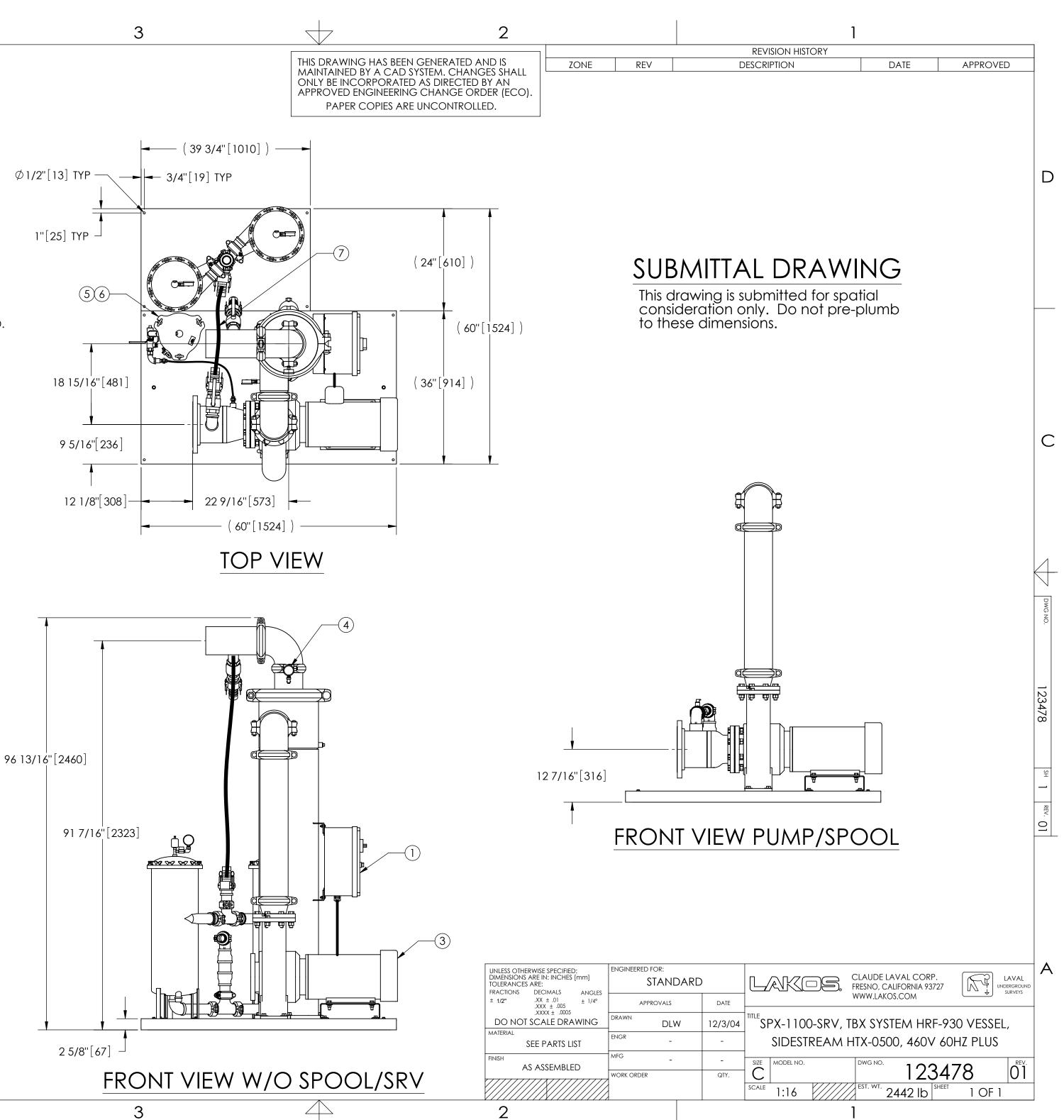
- 1. INLET IS 8" PIPE (150# ANSI FLANGED).
- 2. OUTLET IS 6" PIPE (GROOVED).
- PURGE OUTLET IS 1-1/2" PIPE. 3.
- MAXIMUM PRESSURE: 150 psi (10.3 bar). 4.
- MAXIMUM TEMPERATURE: 100°F (37.8°C). 5.
- SPECIFIED FLOWRATE OF 1100 gpm (250 m<sup>3</sup>/hr). 6.
- 7. FINISH: AS ASSEMBLED.
- 8. POWER REQUIREMENT: 460V, 3PH, 60Hz.
- 9. NEMA 4X MOTOR STARTER ENCLOSURE WITH SAFETY DISCONNECT AND H.O.A. SWITCH.
- 10. APPROXIMATE DRY WEIGHT: 2442 lbs (1108 kg).
- 11. INLET/OUTLET VALVE KIT, MODEL TCV-1100-PLUS RECOMMENDED.
- MINIMUM PIPE TO SP SYSTEM IS 10" PIPE. 12.
- 13. FLOODED SUCTION REQUIRED.

## COMPONENT LIST:

- (1) ELECTRICAL CONTROL BOX 460V 60Hz W/120V TRANSFORMER.
- (2) SEPARATOR: HTX-0500-TC.
- (3) PUMP: 20 HP CENTRIFUGAL, 1750 rpm, 460V, 60Hz.
- (4) INLET/OUTLET PRESSURE GAUGES: 0-100 psi, GLYCERIN-FILLED.
- (5) PURGE EQUIPMENT: SRV-816.
- (6) DIFFERENTIAL PRESSURE INDICATOR: (AVAILABLE WITH DRY CONTACT-
- MODEL DHE-15-S. ORDER SEPARATELY).
- (7) HOSE ATTACHED IN FIELD WITH QUICK DISCONNECT COUPLINGS.
- (8) FILTER VESSEL, 2" HRF-930-MP-2 BL, 304SS







2