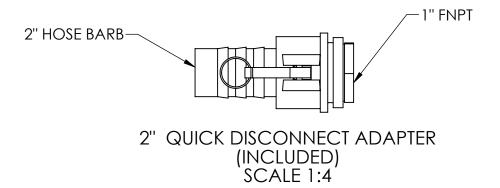


2			1				
	REVISIONS						
	ZONE	REV.	DESCRIPTION	DATE	APPROVED		

OUTLET FLANGE IS 12" FLAT PLATE B16.5 HOLE PATTERN REQUIRING 12X 7/8" BOLTS (BOLTS AND GASKETS NOT INCLUDED). REQUIRED BACKWASH PRESSURE: 75-100 psi (5.1-6.9 Bar). APPOXIMATE BACKWASH FLOW AT PROPER PRESSURE: 41 gpm. (9.5 m³/hr) MAXIMUM FLOWRATE: SEE TABLE. APPROXIMATE DRY WEIGHT: 93 lbs. (42 kg.)

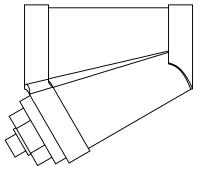
FINISH: SEE TABLE

DESCRIPTION	SCREEN MESH	MAXIMUM	FLOW RATE	SUCTION PIPE		
		GPM	M ³ /HR	MATERIAL	FINISH	
PC292410E	10	2050	465	CARBON STEEL	LAKOS GREEN	
PC292418E	18	2050	465	CARBON STEEL	LAKOS GREEN	
PC292430E	30	1450	330	CARBON STEEL	LAKOS GREEN	
PC292410S	10	2050	465	STAINLESS STEEL	GLASS BLAST	
PC292418S	18	2050	465	STAINLESS STEEL	GLASS BLAST	
PC292430S	30	1450	330	STAINLESS STEEL	GLASS BLAST	



SUBMITTAL DRAWING

This drawing is submitted for spatial consideration only. Do not pre-plumb to these dimensions.

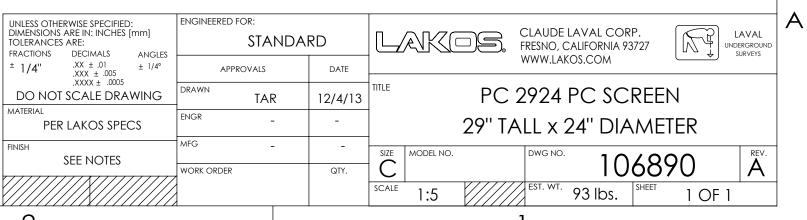


D

С

06890

2" INLINE STRAINER (INCLUDED) 1:4



2